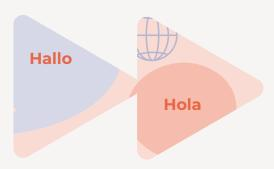


My Learning, My Future



Where can studying Modern Foreign Languages take you?

Introduction

At The Careers & Enterprise Company, our mission is to help schools and colleges to inspire and prepare young people for the fast-changing world of work.

My Learning, My Future is a suite of resources that has been developed by The Careers & Enterprise Company in partnership with Skills Builder to help you speak confidently about the careers related to your subject as well as the various pathways and skills needed by employers.

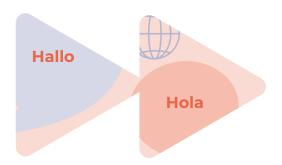
Benchmark 4

Linking curriculum learning to careers. Bring your subject to life by providing real-life examples from the world of work to help motivate and inspire students.

Learn more

Contents

How to use this guide	1
Why study Modern Foreign	
Languages?	2-6
Essential Skills	7-8
Careers in the Curriculum	9-10
Pathways	11-15



How to use this guide

In this guide and supporting documents, you'll find resources to engage your students in curriculum learning, supporting work towards Benchmark 4, by highlighting the relevance of your subject to future careers and opportunities.

Explore the four key areas of the guide to inspire your students about where your subject can take them in the future.

Why study Modern Foreign Languages?

Access key resources that link to your subject area that can be used in your lessons to help your students explore future careers.

Essential Skills

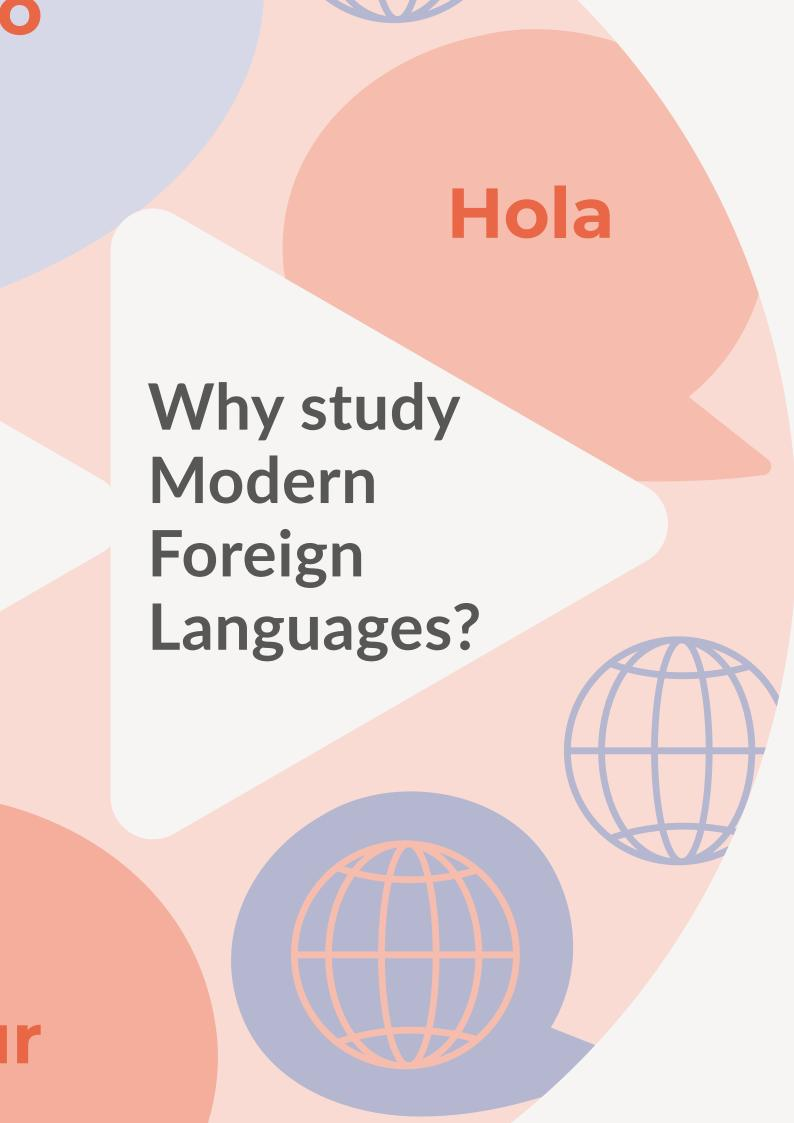
Learn how you can engage with Skills Builder to help students identify and develop essential skills linked to your subject.

Careers in the Curriculum

Discover resources and inspiration to link careers to the curriculum, employer engagement and extracurricular opportunities.

Pathways

Take a look at a wide variety of resources that focus on the pathways a young person can follow to a career linked to the subject.



Why Study Modern Foreign Languages?

There is a wealth of resource to support you in raising opportunity awareness as you highlight the relevance of your subject to future careers.

This section will connect you with key resources and links for students to explore opportunities linked to your subject area with the aim of motivating and inspiring your students about the world of work and pathways to a career using Drama.

There are a number of examples of roles and activities to support student opportunity exploration.



Activity Ideas

1



Encourage students to research and present on roles of interest to them linked to your subject. 2



Click here to access a student facing PowerPoint slide deck, which will support you in highlighting the relevance of your subject with content taken from this guide.



Resources to highlight the relevance of your subject

- Download Where Can Languages Take You Poster by National Apprenticeship Service
- Jobs that use Modern Foreign Languages : BBC Bitesize Careers
- Association for Language Learning:
 Materials making the case for language
 study and for exchanges





Labour Market Information

- The <u>LMI for AII</u> portal provides high-quality, reliable labour market information (LMI) to inform careers decisions.
- Help your students to find out what a job involves and if it is right for them with National Careers Service.
- National Careers Week <u>Future of Work</u>
 Guide

Explore a career as a...



Diplomatic Service Officer

Diplomatic Service officers help to promote and protect British interests, businesses and citizens overseas.

Visit National Careers
Service to learn more



Marketing Manager

Marketing managers plan how to promote products, services or brands and oversee all marketing activity.

See Case study


Visit National Careers
Service to learn more


Interpreter/ Translator

Translators convert the written word from the 'source language' into the 'target language', making sure that the meaning is the same.

See Insight Video

Visit National Careers
Service to learn more





Bilingual Administrator

Bilingual administrators provide administrative services in English and one or more foreign languages.

See Case study

Visit National Careers
Service to learn more

Customer Service Manager

Customer services managers develop service standards, deal with customer enquiries and manage customer service teams.

See Case study

Visit National Careers
Service to learn more





Essential Skills



Key stage 4

A critical part of effective careers provision is building students' essential skills. These are the skills that underpin success in the classroom and the world of work such as Teamwork, Problem Solving, Speaking and Listening. Students need to be able to recognise their skillset and talk about it confidently too. They will probably be using them already in your lessons, but this can be a confusing space, with lots of overlapping terminology.

The Skills Builder Universal Framework has been developed by The Careers & Enterprise Company, Skills Builder Partnership, Gatsby Foundation and others to address this problem.

The Framework breaks down eight essential skills into 16 teachable steps. It outlines a roadmap for progress, giving educators and employers a common language for talking about the skills that are essential for employment. You can explore the Interactive Framework here.

As a teacher, you can also create a free account on the <u>Skills Builder Hub here</u>. There's over 300 short lessons and a suite of other resources too. We have picked three essential skills that are likely to come up in your lessons. These short lessons are perfect for pastoral time and starters/plenaries.

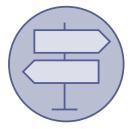
Key Skill Overview Resources The oral transmission of Key stage 3 information or ideas. Overview video Key stage 4 The receiving, retaining Key stage 3 and processing of information or ideas. Key stage 4 Overview video The ability to use tactics and strategies to Key stage 3 overcome setbacks and achieve goals



Careers in the Curriculum

Young people critically need support to see and understand their future and ensuring that careers learning is delivered in all subjects has benefits clearly aligned to the priorities of schools and colleges and to positive outcomes for students. There are three different approaches to careers in the curriculum to consider:

1



Highlight the relevance of your subject to future careers and opportunities.

2



Set curriculum learning within the context of careers and the world of work.

3



Deliver curriculum learning through employer encounters, experiences of work and/or extra-curricular opportunities.

Embed careers in curriculum teaching and learning

There are some excellent examples of how curriculum teaching can be put into the context of careers and the world of work. Here are some examples of resources linked to your subject for inspiration:

Forum Talent Potential is a tried-and-tested CPD process that builds the capacity of teaching professionals to create meaningful learning experiences in partnership with local employers and equip young people for life beyond school. It helps fulfill Gatsby benchmarks for 'Good Career Guidance' and Ofsted requirements for a 'Rich Curriculum' and each child's 'Personal Development', contributing to school improvement strategies. Find out more with the 'Getting Started Pack'

Case Studies for your subject:

- Value of MFL (Options Process Project)
- Value of MFL (<u>Awareness of importance of languages project</u>)
- KS3 (Green and Futuristic Living)



Pathways



When it comes to the question of what to do at key decision points, there are a lot of options to consider. Therefore, the Department for Education has put together a couple of simple and handy guides to inform young people and their parents about the options available to them. These include:

- A route comparison grid which shows all of the routes available after GCSEs, along with additional information on each one, such as the level of study, entry requirements, duration of the course, and where it can lead.
- A <u>2-minute animation</u> showcasing and explaining each choice in a simple, dynamic and visual manner.

The Department for Education T Levels team has created a helpful <u>T Level Guide</u> for Teachers and Careers Advisers, giving a comprehensive oversight of this exciting qualification.

Pathway options	
Example Post 16 Routes	A-Level Modern Foreign Languages A-Level Ancient Languages
Degree Ideas Explore options	French/Germain/Italian and Spanish International Relations & MFL Law with MFL Business Management with MFL Applied Languages and Translation
Apprenticeship Ideas Download resource	Travel consultant Air Traffic Controller International Freight Forwarding Specialist Commercial Procurement and Supply Aviation Operations Manager

Activity Ideas

1



Encourage students to identify a job related to your subject that they will be doing in ten years' time and ask them to present the pathway they took to that role.

2



Encourage students to research local options at 16/18 in pathways related to your subject that interest them.



Resources to highlight pathways from your subject

- Download My Learning, My Future student facing presentation deck
- <u>Download</u> Where Can Languages Take You Poster by National Apprenticeship Service
- Amazing Apprenticeship: Language Snapshot
- Association for Language Learning; Making the Case for Learning Languages: films and case studies from vloggers, lawyers and more about how languages have helped their careers
- Routes into Languages: resources and downloads for how languages supports a range of careers

Extension and Employer Engagement Opportunities linked to your subject



Here is some inspiration to enhance student engagement in your subject:

Forum Talent Potential is a tried-and-tested CPD process that builds the capacity of teaching professionals to create meaningful learning experiences in partnership with local employers and equip young people for life beyond school. It helps fulfill Gatsby benchmarks for 'Good Career Guidance' and Ofsted requirements for a 'Rich Curriculum' and each child's 'Personal Development', contributing to school improvement strategies. Find out more with the 'Getting Started Pack'.

Case studies linked to your subject:

- Value of MFL (Options Process Project)
- Value of MFL (<u>Awareness of importance</u> of languages project)
- KS3 (Green and Futuristic Living)





Employer engagement

You may wish to invite someone from the world of work in to support you in highlighting the relevance of your subject to careers. Use the below guidance to help you.

Key Questions	Guidance
What are you are looking to achieve?	What are the planned outcome(s)? i.e.
Try and be as clear and purposeful as possible when framing an 'ask' of employers	 For students and parents/carers to understand the relevance of your subject to careers.
	 To encourage students to consider pursuing your subject to GCSE level. For students to have an insight into key labour market information.
What benefits would there be to the employer for supporting?	For emotional reasons:
	 Personal connection, e.g. they have family at the school or a relative works at the school or college.
	 History, e.g. they are an alumni of the school or college.
	 Locality, a local employer wants to give something back to the local area.
	For commercial reasons:
	 Skills shortages – to attract young people into their industry.
	To help change perceptions of certain industries.
	 Corporate Social Responsibility (CSR) positioning – being seen to give something back.
How to engage an employer?	Speak to your Careers Leader to access contacts that already exist in the school. Try:
	Staff networks (e.g. family, friends, Governors).
	Student networks (parents, relatives).
	Alumni network.
	Supply chains (IT, Catering, Maintenance).
	 If your school or college has an Enterprise Adviser, they may have wider employer links or suggestions.
	Social media appeal with a clear ask.
Format	Articulate where, when and how the encounter will take place.
	Would you like someone to create a video/take part in a recorded Q&A or is this is a physical invitation into a lesson?
Recording and Evaluation	How will you evaluate the session and get a temperature check of value from students and the employer?
	Remember to communicate activity and student register to Careers Leader as this supports Gatsby Benchmark 4 and potentially 5/6.

Acknowledgements



With special thanks to the following organisations for their support and insight into developing the My Learning, My Future resources:

Amazing Apprenticeships

Association for Language Learning

BBC Bitesize

Education & Employers, icould

LMI for All

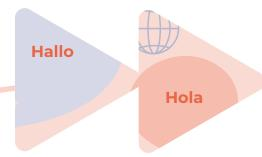
National Careers Service

National Careers Week

Routes into Languages

Skills Builder Partnership





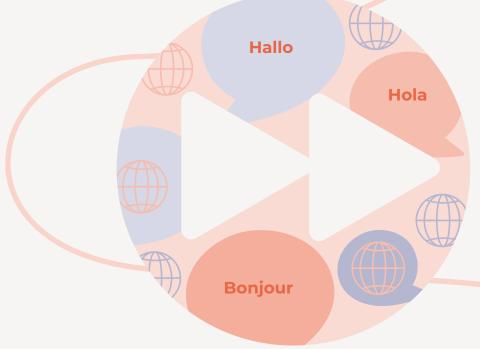


My Learning, My Future

If you have any questions about this guide, contact us at:

education@careersandenterprise.co.uk

Access all resources at:
resources.careersandenterprise.co.uk/
my-learning-my-future



The Careers & Enterprise Company 2-7 Clerkenwell Green Clerkenwell London EC1R ODE

careersandenterprise.co.uk



Follow us on Twitter: @CareerEnt